## **SECURITY RESPONSE**

COMPANY OF THE OWNER OWNER OF THE OWNER OWNE

# The evolution of the fileless click-fraud malware Poweliks

Liam O'Murchu, Fred P. Gutierrez

Version 1.0 – June 9, 2015

The fileless nature of Poweliks makes it unique, but the threat also uses several other novel techniques to compromise infected computers.



## CONTENTS

1		
	OVERVIEW	3
1.1	The evolution of Poweliks	
	Wowliks	5
	Poweliks 1.0	6
	Poweliks 1.7	10
3.	Tricks and innovations	17
	Registry protection	17
	CLSID hijacking	17
7	Fileless persistence	
	Zero-day privilege escalation	
	Advertisements	20
	Potential ties - Poweliks and other malware	23
	Conclusion	25
	Resources	25
	Appendix	28
	Vulnerabilities discovered	28
	Wowliks sample metadata	28
	Poweliks 1.0 sample metadata	28
	Poweliks 1.7 sample metadata	28
	C&C domain name system (DNS) information	29
	Poweliks 1.0 Powershell script	33
	Poweliks JavaScript from summer, 2014	33
	Poweliks 1.7 Powershell script	33
1000		



## **OVERVIEW**

<u>Trojan.Poweliks</u> is a fileless threat that first caught the attention of researchers when it moved from being a file-based threat, known at that time as Wowliks, to a registry-based threat in 2014. As a fileless threat, Poweliks does not exist as a file on a disk, but instead it resides solely in the registry. This means that it cannot be deleted from the compromised computer in the traditional sense. Although we have seen in-memory-only threats before, many do not have a persistence mechanism, so they can be removed once the computer has been restarted. However, Poweliks only uses the registry as a persistence mechanism, and it was this unique trait that brought it to the attention of researchers.

The fileless nature of Poweliks makes it unique, but the threat also uses several other novel techniques to compromise infected computers. Poweliks uses a special naming scheme to hide in the registry and has consistently used CLSID hijacking as runtime load points in the registry. We also observed Poweliks using a zero-day privilege escalation exploit in order to take control of the compromised computer. We reported this vulnerability to Microsoft and it was subsequently patched in January's Patch Tuesday updates as <u>Microsoft Windows</u> <u>CVE-2015-0016 Remote Privilege Escalation Vulnerability</u> (CVE-2015-0016).

The exact same zero-day exploit was being used by <u>Trojan.Bedep</u> at the exact same time as it was being used by Poweliks. This unusual link between Poweliks and Bedep may be tied to the fact that Bedep is an in memory-only downloader and has a similar coding style. In fact, Bedep has been observed downloading and installing Poweliks (along with other threats) on compromised computers. However, there is no conclusive evidence linking the authors of Poweliks and Bedep together.

Once Poweliks is in place on a compromised computer, it acts as a click-fraud botnet. It silently visits web pages in a hidden browser window and displays advertisements in that window. The Poweliks controllers get paid for every advertisement shown and although the amount earned per ad is small, the compromised computers are capable of showing thousands of ads per day. An added complication for victims of Poweliks is that the advertisements shown can contain malicious content themselves. This means that a computer compromised with Poweliks will often end up with numerous other threats, including ransomware, running on the computer. In many cases we have seen ransomware downloaded on to computers through these malicious advertisements that Poweliks visits in the background. Over the past six months, we have seen Poweliks attempt to infect over 198,500 computers. More than 99.5 percent of these infections have been in the United States.

This paper will further discuss the technical aspects of Poweliks, its use of the zero-day exploit, and its economic model.



## **THE EVOLUTION OF POWELIKS**



Wowliks and Poweliks use similar code with similar formatting to contact their respective C&C servers.



## The evolution of Poweliks

Poweliks has undergone significant changes since the fall of 2013. Table1 highlights some of the major changes that occurred during Poweliks' evolution.

Table 1. Poweliks' evolution over one year					
Functionality	Wowliks (fall 2013)	Poweliks (summer 2014)	Poweliks (fall 2014)		
Infection method	File-based	In memory	In memory		
Configuration data	On disk	In memory	In memory		
Watchdog injection	Explorer.exe	DIIhost.exe	DIIhost.exe		
Injection data	DLL file on disk	Registry	Registry		
Reported ID	Computer GUID	UuidCreateSequential	UuidCreateSequential		
Install Windows updates		Yes	Yes		
Persistence method	DLL file on disk	Registry	Registry		
Error reporting	Low	Medium	High		
Zero-day exploit			Yes		

## Wowliks

Poweliks is derived from a threat named Wowliks, which was first seen in 2013. Code used in Wowliks still survives in the current iteration of Poweliks. For example, Wowliks and Poweliks use similar code to connect to command-and-control (C&C) servers, delete their own malicious files, and hijack CLSIDs.

## Connecting to command-and-control servers

Wowliks and Poweliks use similar code with similar formatting to contact their respective C&C servers. The function used to determine whether or not the threat is running on a 32-bit or 64-bit computer is the same. Both pieces of malware sent identical status messages back to the C&C server. Finally, they used the same code to determine the version of the operating system on the compromised computer. The images in Figures 1 and 2 illustrate the similarities in how Wowliks and Poweliks contacted their servers.

:0296145E	call	call IsWow64PRocess
:02961463	test	eax, eax
:02961465	mov	eax, offset a64 : "64"
:0296146A	jnz	short loc 2961471
:0296146C	mov	eax, offset a32 ; "32"
:02961471		
:02961471 10	00.2061471+	; CODE XREF: contactCnC+5B <sup>†</sup> j
	-	
:02961471	push	eax ; 32 or 64 bit
:02961472	lea	eax, [ebp+osVersion]
:02961478	push	eax
:02961479	lea	eax, [ebp+id]
:0296147F	push	eax
:02961480	lea	eax, [ebp+aid]
:02961486	push	eax
:02961487	push	[ebp+arg 0 server]
:0296148A	İea	eax, [ebp+szUrlName]
:02961490	push	offset aHttpSCmd?versi ; "http://%s/cmd?version=1.5&aid=%s&id=%s&"
:02961495	, push	0FFFh ; Count
:0296149A	push	
:0296149B	call	dc. copying; char attps://www.silj
		- ' ANTEDNEMOZUPEST OD 'DEED'ZZSZCEMOZUPESTODET.SKATOEZSKIOEZSKOSEZS ZS'.W
:029614A1	push	esi – – – – – – – – – – – – – – – – – – –
:029614A2	lea	eax, [ebp+iu]

Figure 1. Wowliks in fall 2013



:004015F3	call	wp IsWow64Process
:004015F8	test	eax, eax
:004015FA	mov	eax, offset a64 ; "64"
:004015FF	jnz	short loc_401606
:00401601	mov	eax, offset a32 ; "32"
:00401606		
:00401606	loc_401606:	; CODE XREF: sendMsgToCnC+6A <sup>†</sup> j
:00401606	push	eax ; 32 or 64 bit
:00401607	lea	eax, [ebp+os_version]
:0040160D	push	eax
:0040160E	push	offset value_id ; "0c294ec188"
:00401613	push	offset value_builddate ; "060414"
:00401618	push	offset value_aid ; "8"
:0040161D	lea	eax, [ebp+buf_type]
:00401623	push	eax
:00401624	push	offset aTypeSVersion1; "type=%s&version=1.0&aid=%s&builddate=%s"
:00401629	lea	eax, [ebp+buf outputString]
:0040162F	push	103h <mark>aTypeSVersion1_</mark> db 'type=%s&version=1.0&aid=%s&builddate=%s&id=%s&os=%s_%s',0
:00401634	push	eax

Figure 2. Poweliks in summer 2014

## Alternate data streams

Wowliks has the ability to execute from within an alternate data stream. Once inside the alternate data stream, Wowliks proceeds to delete the original malicious file. It also drops a DLL file with 32-bit and 64-bit versions and uses a specific method to test the current user's permission level. Wowliks can also modify the registry's permissions in order to hijack CLSIDs. These techniques were found in version 1.5 of Wowliks in 2013 and currently live on in Poweliks.

## **CLSID** hijacking

Wowliks uses a registry key that is not typically used as a load point by malware. It uses CLSID {FBEB8A05-BEEE-4442-804E-409D6C4515E9}, more commonly known as "ShellFolder for CD Burning." When the compromised computer is restarted, the setting in this CLSID is executed. In Wowliks' case, the dropped DLL is injected into explorer.exe as a "watchdog" thread to maintain persistence on the compromised computer. If the registry is cleaned, the watchdog thread will simply compromise the computer again. Once Wowliks has compromised the computer, it will contact malicious C&C servers and wait for commands. The current version of Poweliks makes use of these ideas and techniques while using them to achieve its own ends.

## Poweliks 1.0

Poweliks 1.0 emerged in early 2014. The major evolution from Wowliks to

Poweliks 1.0 saw the new version of the threat install itself into the registry as a fileless and obfuscated threat.

ab]a

Table 2 describes the structure of the POST requests that Poweliks uses to communicate with its C&C server.

This version of Poweliks gained another interesting trait; it could now partially secure the compromised computer. It accomplishes this by downloading the following Windows updates and tools from the official Microsoft website:

REG\_SZ #@~^k4QAAA==n{F+2i@#@&l{xDAPzmOk7+p6(L+10`rD?1.rwDRUtnVsE'

Figure 3. Poweliks registry entry

Parameter	Value
URL	http://[C&C]/q
[C&C]	178.89.159.34, 178.89.159.35
Data string	type=[A]aid=[B]id=[D]&os=[E]_[F]
[A]	Start-The compromise of the computer has begun
	Exist-Status of the alternate data stream portion of installation
	Low-Low privilege level
	Install-Installation complete, the computer is compromised
	error_%u_%x_%x-Debug values of where installation failed
[B]	Hardcoded value
[C]	Build date hardcoded into the threat, in MMDDYY format
[D]	Calculated value, possibly as a bot or install ID
[E]	OS version including major/minor/build version
[F]	32-bit or 64-bit



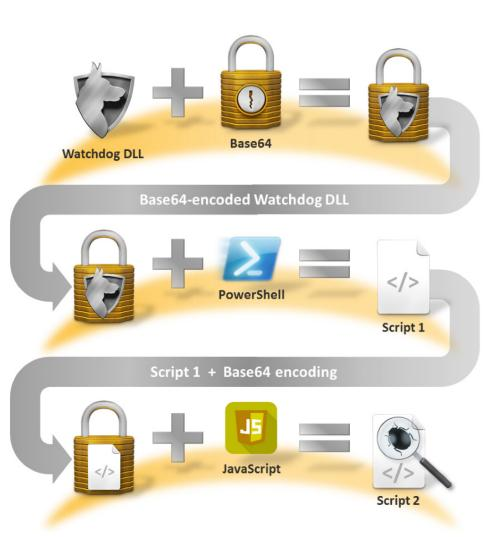
- <u>Windows PowerShell 2.0 and WinRM 2.0 for Windows Vista for x64-based Systems</u>
- Windows PowerShell 2.0 and WinRM 2.0 for Windows Vista
- <u>Update for Windows Server 2003 x64 Edition</u>
- Microsoft .NET Framework 2.0 Service Pack 1 (x64)
- Update for Windows XP (x86)
- Microsoft .NET Framework 2.0 Service Pack 1 (x86)

While the tools and updates seem like they could be beneficial. Poweliks downloads and installs these files for its own nefarious purposes. The files are downloaded and installed with the "/ quiet" and "/norestart" flags to keep them hidden from the user. Poweliks installs PowerShell so it can remain persistent on the compromised computer. It uses the PowerShell program along with an embedded PowerShell script to load a DLL into memory which serves as a "Watchdog" to ensure that Poweliks remains installed on the compromised computer. It does this by constantly checking the Poweliks registry subkey to make sure it is still in place. The full script can be found in the Appendix as "Poweliks 1.0 Powershell Script."

Poweliks will continue and replace the "{ps\_ shellcode}" string with a Base64-encoded Watchdog DLL file. The Watchdog DLL file will be discussed in more detail in this report. This is the same file that is used to maintain persistence on the compromised computer. It takes this new PowerShell script and runs it through another round of Base64 encoding, creating Script 1. Script 1 is then placed into JavaScript to create Script 2.

nsafeNativeMethods.GetMethod("GetModuleHandle").Invoke(\$null,( yte[]] \$p=[Convert]::FromBase64String("ps\_shellcode");[Uint32[]] System.Runtime.InteropServices.Marshal]::GetDelegateForFunctionf dll VirtualProtect),(gd @([Byte[]],[UInt32],[UInt32],[UInt32[]]) ).Invoke(\$p,{ps\_shellcode\_length},0x40,\$op);([System.Runtime.InternateForFunctionPointer((ga user32.dll CallWindowProcA),(gd

Figure 4. Partial Powershell script







.text:0040202E	jz	loc 4022C9		
.text:00402034	push	[esp+0BD0h+buffer]		b64 encoded value
.text:00402038	dec	esi	1	
.text:00402039	push	[esp+0BD4h+download file1]		
.text:0040203D	mov	exeState, 5		
.text:00402047	push	[esp+0BD8h+download file2]		
.text:0040204B	push	[esp+0BDCh+str sysdrive]		
.text:0040204F	push	offset aFunctionLogLTr	-	"function log(l){tru{x=new ActiveXObject"
.text:00402044	push	esi		size
.text:00402055	push	69X		output buf
.text:00402055	call	ds: snwprintf		bucput bur
.text:0040205C	add			
.text:0040205F		esp, 1Ch		
	lea	<pre>eax, [esp+0BD0h+buf_varies]</pre>	L.,	
.text:00402063	push	eax		
.text:00402064	push	offset iScriptEncoder	,	{AADC65F6-CFF1-11D1-B747-00C04FC2B085}
.text:00402069	push	1		
.text:0040206B	push	ebx		
.text:0040206C	push		,	{32DA2B15-CFED-11D1-B747-00C04FC2B085} Inprocserver is scrrun.dll
.text:00402071	call	ds:CoCreateInstance		
.text:00402077	mov	status, eax		
Figure 6. Script 2	encode	ed using COM programing		

Figure 6. Script 2 encoded using COM programing

Script 2 is then run through an encoder using COM programming.

The new value from the COM-encoded Script 2 will be added to the registry as the following registry entry:

• HKEY\_CURRENT\_USER\Software\Microsoft\Windows\CurrentVersion\Run\"a" = "#@~^ZXgAAA==W!x^DkK..."

This is then used as part of Poweliks' fileless autostart mechanism. At this point, Poweliks will use an alternate data stream to delete the original file and load the Watchdog DLL into memory. From this point on, Poweliks is truly fileless. Figure 7 illustrates how Poweliks operates from inside the registry.

Poweliks also found a way to creatively protect itself in memory. In certain variants of Poweliks where a different registry entry is used as an automatic load point, Poweliks creates an extra registry subkey, seen in the Figure 8.

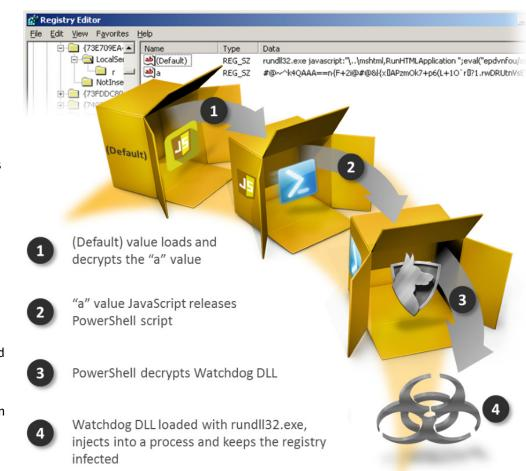


Figure 7. Poweliks maintains its registry entries to ensure persistence

<u>File Edit View Favorites H</u> elp		
🕀 🧰 {73647561-  🔺 🛛 Name	Туре	Data
🕀 🧰 {7376D660- 🛛 💩 (Default)	REG_SZ	rundli32.exe ja
🕀 💼 {7386310B-I 🛛 👪 a	REG_SZ	#@~^k4QAAA
🕀 🧰 {73A4C9C1 🏘 ThreadingModel	REG 57	Both
🗄 💼 {73AA8F59- 👘 Error Openin	g Key 🗙	
E-1 (73E/U9EA-	annot open r: Error while opening key.	
	OK	F

Figure 8. Extra registry subkey to protect Poweliks in memory

The protection mechanism used here prevents the subkey from being opened. This in turn prevents the subkey from being deleted. This is achieved when Poweliks creates a registry subkey in Unicode with an ObjectName of 0608 that prevents users, even those with administrator privileges, from reading or deleting it. With tricks like these, it is obvious that the creators of Poweliks have an intimate knowledge of the Windows registry.

```
push
        6
pop
        eax
push
        8
        [ebp+ObjectName], ax
mov
pop
        eax
        edi
                         ; Disposition
push
        edi
                         ; CreateOptions - 0: Key is preserved when the system is rebooted
DUSh
        [ebp+var_6], ax
mov
                         ; Class
push
        edi
lea
        eax, [ebp+ObjectName]
        [ebp+ObjAtr_ObjectName], eax
MOV
        edi
DUSh
                         ; TitleIndex
        eax, [ebp+ObjectAttributes]
lea
                         ; ObjectAttributes - hKey is stored in this structure
push
        eax
push
        0F 013Fh
                         ; DesiredAccess
lea
        eax, [ebp+arg_4]
                         ; KeyHandle
push
        eax
        [ebp+return_value], offset unk_B752D0
mnu
MOV
        ds:state, OBh
MOV
        [ebp+ObjectAttributes], 18h ; object attributes length
        [ebp+ObjAtr_RootDirecty], ebx ; HKEY_LOCAL_MACHINE\SOFTWARE\Classes\CLSID\
mov
                          {73E709EA-5D93-4B2E-BBB0-99B7938DA9E4}\LocalServer32
        [ebp+ObjAtr_Attributes], OBJECT_ATTRIB_VALUE_IS_CUSTOM
mnu
mov
        [ebp+ObjAtr_SecurityDescriptor], edi ; default
        [ebp+ObjAtr_SecurityQualityOfService], edi ; default
MOV
        ds:NtCreateKey ; create unreadable/undeletable key
call
```

Figure 9. Registry subkey created in Unicode to protect Poweliks

## Watchdog

The Watchdog DLL launched from the registry entry is loaded every time Windows starts. The Watchdog process starts Windows' dllhost.exe and injects itself into it. With the process loaded in memory, another thread is used to make sure that the relevant registry load points are continuously primed to load Poweliks. This module is



packed differently than the main installer component and uses the MPRESS packer.

The Watchdog process is also responsible for contacting the malicious C&C server. This module will send a similar string to the C&C server, but in this case, the "type" parameter will be "cmd" (command). This means that it will expect the C&C server to return a command.

As seen in Table 3, Poweliks only supports a few commands with different options. It can reinstall registry load points, download and execute files, and call other commands. One of the files it downloads and executes can install an ad-clicker module into memory.

Table 3. Poweliks commands				
Command	Result			
config	Reinstall registry load points, including an unreadable subkey			
load	Call the "config" command			
	Download and create a temporary file			
	Execute a temporary file every five minutes			

## Poweliks 1.7

In the fall of 2014, we discovered more Poweliks samples. Even though the data string being sent to the C&C server indicated that it was Poweliks 1.0, there were a few minor differences to the installer component. For one, the Poweliks 1.7 sample has the capability to execute from within an alternate data stream in order to delete the original malware, regardless of permission levels. This differs from Poweliks 1.0 which used an alternate data stream to delete the original malware, but was dependent on permission levels.

The newer version of Poweliks checks for certain environmental variables such as ddata and udata. It was also sending the following new "type" messages to the C&C server:

- type=debug\_um3\_lse5\_%u\_%x
- type=debug\_um3\_lr\_%u\_%x\_%s
- type=exist\_%s\_%s\_%s

These messages serve a similar purpose to the "type" messages previously described in Table 2. Poweliks 1.7 reports back the current status of the malware including errors and the contents of the ddata and udata variables.

The PowerShell and JavaScript scripts, used by Poweliks to allow the threat to remain fileless with its Watchdog process, were updated as well. The Powershell script now replaces the "{loader}" string instead of the previously replaced "{ps\_shellcode}" string. As far as the JavaScript is concerned, the Microsoft downloads have also been copied into the script, most likely for redundancy purposes.

The biggest difference between Poweliks 1.7 and Poweliks 1.0, however, is the use of a zero-day exploit, which will be discussed in this report.

## Command-and-control servers

Despite the fact that the malware version still claims to be 1.0, a new "type" message has been introduced in Poweliks' communications with its C&C server. The "type" parameter can now be "debug\_um3\_ Egpname\_%x\_%x" and "debug\_um3\_%s" where "%s" can be "lowok" or "reinstok" depending on a permissions check using process tokens and the security identifier of the user. It will compare the user's SID with the "SECURITY\_MANDATORY\_MEDIUM\_RID" value in order to see what permission levels have been granted to the user.

## Watchdog

In Poweliks' quest to remain fileless, the threat removed the functionality to write downloaded files to the disk. This is likely done to ensure that its files cannot be mistakenly written to disk.

## Ad-clicking component

This is the component responsible for covertly loading hidden advertisements and allowing Poweliks to click on the loaded ads. The following is the HTTP request format, used by the ad component:

[http://][SERVER]/query?version=1.7&sid=[AID]&builddate=[BUILDDATE]&q=[KEYWORD] &ua=[UA]&lang=[LANG]&wt=[THREADS]&lr=[LASTRESULT]&ls=[LASTSTAGE] The notable parameter here is "q", which takes in a keyword to select an ad type.

The ad types run the gamut from anti-aging to car insurance to male supplements, and even to rheumatism. When Poweliks requests an ad, the C&C server will send down the appropriate configuration file that contains the associated advertisement.

adType do	offset	aAutoInsuranc_2	
		;	DATA XREF: contactCnC_parseResponse+30
			sub_10021256+30jr
		,	"Auto+Insurance"
do	offset	aAverageCarIn_0	; "average+car+insurance"
			; "low+cost+car+insurance"
			; "car+insurance+company"
		aAaInsurance ;	
		aAutoAccident ;	
			; "online+insurance"
			; "online+auto+insurance+quotes"
			; "compare+insurance"
			; "auto+insurance+rates"
			; "non+owners+car+insurance"
		aHowMuchDoesCar	· ····································
		aCarInsuranceFo	2
		aWhatIsTheCheap	
			; "car+repair+insurance"
			; "antique+car+insurance"
			; "compare+car+insurance+rates"
		aBestCarInsur_0	
		aVehicleInsuran	
		aInsuranceCar ;	"insurance+car"
		aFreeAutoInsura	,
		aBudgetInsuranc	
		aCheapestCarsTo	
			; "car+insurance+quotes+comparison"
			; "compare+car+insurance+quotes"
			; "online+car+insurance+quotes"
			; "online+car+insurance"
			; "car+insurance+reviews"
		aAutoQuotes ;	
ac	uffset	arnsurancekates	; "insurance+rates"

#### Figure 10. Advertisement types

With this component, Poweliks targets even more processes, instead of only dllhost.exe, so that it can inject itself into many others too. Poweliks 1.7 may inject itself into any of the following processes in the %System32% directory:

- cmmon32.exe
- ctfmon.exe
- dllhost.exe
- dllhost3g.exe
- dplaysvr.exe
- dpnsvr.exe
- dvdupgrd.exe
- fixmapi.exe
- logagent.exe
- msfeedssync.exe
- napstat.exe



- regsvr32.exe
- rundll32.exe
- shrpubw.exe
- svchost.exe
- systray.exe
- upnpcont.exe
- wextract.exe
- wiaacmgr.exe

In order to perform its ad-clicking behavior in the context of the browser, Poweliks 1.7 needs to lower, and in some cases, disable browser security settings. It accomplishes this by modifying a large number of key registry entries.

$Table \ 4. \ Modifications \ to \ HKEY\_CURRENT\_USER \ Software \ Microsoft \ Internet \ Explorer \ Main \ Name \ Nam \ $				
Registry entry Value		Result		
noprotectedmodebanner 1		Disables protected mode warning		
ie9runonceperinstallcompleted	1	Disables Internet Explorer 9 "welcome" page		
ie9tourshown	1	Disables Internet Explorer 9 tour		

$Table \ 5. \ Modifications \ to \ HKEY\_CURRENT\_USER \ Software \ Microsoft \ Windows \ Current \ Version \ Internet \ Settings$				
Registry entry	Value	Result		
certificaterevocation	0	Disables the server certificate revocation check		
lehardennowarn	0	Disables the Internet Explorer Enhanced Security Configuration		
warnonbadcertrecving	0	Disables warnings about invalid site certificates		
warnonzonecrossing	0	Disables the warning about switching between secure and insecure mode		
warnonpostredirect	0	Disables warnings about redirecting submitted forms		

Table 6. Modifications to HKEY_CURRENT_USER\Software\Microsoft\Internet Explorer\LowRegistry\ DontShowMeThisDialogAgain				
Registry entry	Value	Result		
Displaytrustalertdlg	0	Disables Internet Explorer 8 Enhanced Security Configuration and the "display content was blocked" dialog box		

Table 7. Modifications to HKEY_CURRENT_USER\Software\Microsoft\Windows\currentVersion\ Internet Settings\Zonemap			
Registry entry	Value	Result	
ieharden	0	Disables Internet Explorer Enhanced Security	

Table 8. Modifications to HKEY_CURRENT_USER\Software\Microsoft\Windows\CurrentVersion\ Internet Settings\URL History		
Registry entry	Value	Result
daystokeep	0	Sets the number of days to keep pages in history

Table 9. Modifications to HKEY_CURRENT_USER\Software\Microsoft\Internet Explorer\Main				
Registry entry	Value	Result		
smoothscroll	0	Disables smooth scrolling		
show image placeholders	0	Stops showing image download placeholders		
noupdatecheck	0	Disables automatic Internet Explorer updates		
usethemes	0	Disables visual styles buttons and controls in web pages		
force offscreen composition	0	Forces off-screen compositing, even under the Terminal Server		

Table 10. Modifications to HKEY_CURRENT_USER\Software\Microsoft\Internet Explorer			
Registry entry	Value	Result	
smartdithering	0	Disable smart image dithering	
autosearch	0	Disables search	

Table 11. Modifications to HKEY_CURRENT_USER\Software\Microsoft\Windows\CurrentVersion\ Internet Settings\Zones\3			
Registry entry	Value	Result	
1001	3	Prohibits the download of signed ActiveX controls	
1004	3	Prohibits the download of unsigned ActiveX controls	
1200	0	Auto runs ActiveX controls and plug-ins	
1201	3	Prohibits initializing and scripting of ActiveX controls not marked as safe for scripting	
1206	0	Allows for scripting of Internet Explorer web browser control	
1208	0	Allows previously unused ActiveX controls to run without prompt	
1209	0	Allows scriptlets	
1400	0	Permits Active scripting	
1401	0	Permits ActiveScriptingInternet	
1402	0	Permits scripting of Java applets	
1405	0	Runs ActiveX controls marked as safe for scripting	
1406	0	Allows data access across domains	
1407	0	Allows programmatic clipboard access	
1409	3	Prohibits the cross-site scripting (XSS) filter from being enabled	
1601	0	Submits non-encrypted form data	
1604	0	Auto download fonts	
1606	0	Allows userdata persistence	
1607	0	Navigate sub-frames across different domains	
1608	0	Accepts auto-refresh	
1609	0	Displays mixed content	
1800	3	Prohibits the installation of desktop items	
1802	3	Prohibits files from being dragged, dropped, copied, or pasted	
1803	3	Prohibits file downloads	
1804	3	Prohibits programs and files from being launched in an iframe	
1809	3	Prohibits the use of pop-up blocker	
1A02	0	Auto accepts to allow persistent cookies to be stored	
1A03	0	Auto accepts per-session cookies (not stored)	
1A04	0	Disables prompts for client certificate selection when no certificates or only one certificate exists	
1A06	0	Auto accepts third-party session cookies	
1A10	0	Auto permits privacy settings	
1C00	0	Auto allows Java permissions	



1E05	0	Auto permits software channel permissions	
2000	0	Permits binary and script behaviors	
2001	0	Runs components signed with authenticode for .NET Framework-reliant components	
2004	3	Prohibits components not signed with authenticode from being executed	
2100	3	Prohibits opening files based on content, and not file extensions	
2101	0	Allows web sites in less privileged web content zones to navigate into this zone	
2102	0	Allows script-initiated windows without size or position constraints	
2103	0	Allows the status bar to be updated by scripts	
2200	3	Prohibits auto prompting for file downloads	
2201	3	Prohibits auto prompting for ActiveX controls	
2300	0	Allows web pages to use restricted protocols for active content	
2301	3	Prohibits the use of the phishing filter	
2500	3	Turns on protected mode (Windows Vista only)	
2702	3	Prohibits ActiveX filtering	

Table 12. Modifications to HKEY_CURRENT_USER\Software\Microsoft\Internet Explorer\ Main\FeatureControl\feature_browser_emulation			
Registry entry Value Result			
iexplore.exe	0x2AF8	Runs WebBrowser control in Internet Explorer 11 Standards Mode	
[CURRENT PROCESS]	0x2AF8	Runs WebBrowser control in Internet Explorer 11 Standards Mode	

After the registry changes are made to the internet zone, the compromised computer's browser security is seriously weakened. The compromised computer may now be vulnerable to cross-site scripting (XSS) attacks and the arbitrary execution of malicious ActiveX code and Java applets. Poweliks 1.7 will even disable downloads with changes to the "1803" entry.

After Poweliks has been properly installed, the compromised computer will no longer show the dialog box in Figure 11 to the user.

Poweliks 1.7 can also hook various functions. Once Powelik's own custom functionality is finished, it passes control flow back to the real API.

Poweliks makes sure everything is properly hooked by calling the FlushInstructionCache API. This API ensures that Poweliks is executing the current update of its instructions.





Table 13. Hooked APIs		
Hooked API	Effect	
GetAddrInfoExW	Modifies udata var used by Poweliks	
GetAddrInfoW	Modifies udata var used by Poweliks	
LoadLibraryW	Checks if the library being loaded belongs to Broadcom CrystalHD	
GetProcAddress	Disables several DTS high quality audio APIs	
CoGetClassObject	Disables audio and prevents certain file types from automatically being opened by Internet Explorer	
CoCreateInstance	Disables audio and prevents certain file types from automatically being opened by Internet Explorer	
GetCursorPos	Gives cursor position determined by Poweliks instead of the actual cursor position	
waveOutOpen	Sets the volume level	
CreateWindowExW	Determines if the current window is of the DirectUIHWND type	



Unlike most malware, this component is programmed with an abundance of ActiveX and COM usage. The hooked CoGetClassObject function in Figure 12 provides an example.

```
push
        4
pop
        ecx
        edi, offset AttachmentExecute ; {0002DF01-0000-0000-0000-00000000046} (control)
mov
        eax, eax
xor
repe cmpsd
        window_state, ODh
MOV
        short loc_10003581
jz
MOV
        esi, [ebp+arq 0]
push
        4
        ecx
pop
        edi, offset MMDeviceEnumerator_class ; {BCDE0395-E52F-467C-8E3D-C4579291692E}
mov
xor
        eax, eax
repe cmpsd
        short loc 10003581
jz.
        edi
pop
pop
        esi
рор
        ebp
        ptr_to_hook_CoGetClassObject
jmp
```

	; CODE XREF: custom_CoGetClassObject+1E†j ; custom_CoGetClassObject+2F†j
mov	eax, [ebp+arg_10]
test	eax, eax
jz	short loc_1000358B
and	dword ptr [eax], 0
	; CODE XREF: custom CoGetClassObject+3F↑j
	edi
pop	
mov	eax, REGDB_E_CLASSNOTREG ; COM/OLE Interface Management

Figure 12. Hooked API checking interfaces

If one of the two interfaces matches, a "class not registered" error message is returned instead. In essence, this disables the two interfaces.

The AttachmentExecute class deals with how Internet Explorer opens files. It is the setting responsible for displaying the 'Always ask before opening this type of file' prompt when certain file types, such as PDF or DOC files, are clicked in Internet Explorer. This API hooking coupled with one of the registry entries shown in Table 11 prevents the user from downloading and executing files in the normal way.

The MMDeviceEnumerator class is responsible for finding and enabling multimedia resources. The threat uses several functions, as it did with file downloads, to disable sound. This may be so that Poweliks does not alert the user to any advertisements with sound.



## **TRICKS AND INNOVATIONS**

Changing the Run subkey in the registry is a basic action frequently used by various pieces of malware.



## **Tricks and innovations**

## **Registry protection**

As previously discussed, Poweliks creates an extra registry subkey with a protection mechanism that keeps it from being opened.

This registry subkey contains an entry created using the 0x06 byte and the 0x08 byte, which are not in the range of the Unicode printable character sets. By creating an entry like this, Poweliks prevents the entire LocalServer32 subkey from being read or deleted properly. While some registry tools can read that subkey correctly, the default Windows Registry Editor (regedit.exe) cannot and specific tools that can handle these special characters are needed in order to properly read and delete this registry entry. Even with administrative privileges, the LocalServer32 key cannot be deleted outright on some versions of Windows, including Windows 7 and 8. This is because the subkey belongs to the TrustedInstaller group and the Administrators group will only have read access by default. The correct permissions must be modified in order to delete the unreadable entry.

## **CLSID** hijacking

Changing the Run subkey in the registry is a basic action frequently used by various pieces of malware. Poweliks innovated in this area by finding new loading points for its code using CLSID hijacking. CLSID entries in the registry are tied to certain functionalities that Microsoft requires for necessary Windows processes, such as Explorer, to run properly. By altering what these CLSIDs do, Poweliks is able to hijack their functionality and replace them with its own. We have verified that Poweliks uses the following three CLSIDs as load points:

- {FBEB8A05-BEEE-4442-804E-409D6C4515E9}
- {73E709EA-5D93-4B2E-BBB0-99B7938DA9E4}
- {AB8902B4-09CA-4BB6-B78D-A8F59079A8D5}

{FBEB8A05-BEEE-4442-804E-409D6C4515E9} is known as "ShellFolder for CD Burning" and was introduced with Windows XP. It provides support for XP's native CD burning capabilities and can be turned off if other software is used to burn CDs. However, this is normally turned on and any file specified in the "InProcServer32" key will get loaded and executed when the computer is started. This CLSID was only used by Wowliks and has not been seen in use by Poweliks.

{73E709EA-5D93-4B2E-BBB0-99B7938DA9E4} is known as "WMI Provider Subsystem Host." WMI is used to extend the functionality of Windows drivers.

{AB8902B4-09CA-4BB6-B78D-A8F59079A8D5} is known as the "Thumbnail Cache Class Factory for Out of Proc Server" and is a powerful load point. As the name suggests, it is responsible for creating thumbnails for multimedia files within a window. Not only does this CLSID get loaded with Windows, any file in the "LocalServer32" key is loaded every time a folder is opened. What this means for Poweliks is that even if the Watchdog process has been terminated, the Poweliks registry entry will be launched again once Explorer attempts to update or create new thumbnails.

To hijack the CLSIDs, Poweliks first needs to know what operating system the compromised computer is running. It uses more than one method to determine this. First, the API GetVersion is called. The other method used by Poweliks is to

Table 14. Load point selected by operating system			
CLSID used	Operating system		
{73E709EA-5D93-4B2E-BBB0-99B7938DA9E4}	2000, XP, Server 2003		
{AB8902B4-09CA-4BB6-B78D-A8F59079A8D5}	Vista, Server 2008, 7, Server 2012, 8		

check a defined Windows structure directly. In this case, it checked the KUSER\_SHARED\_DATA structure. If the major version number of the installed OS is 5 then the WMI load point is used. Otherwise, the threat would use the thumbnail CLSID.



## **Fileless persistence**

Poweliks has discarded the standard technique of preserving itself by using a hidden file on the compromised computer. Instead, it uses the registry for persistence and achieves this persistence through the use of JavaScript. Normally, malware will place an entry in the Run subkey that points to a malicious executable which is then executed. Poweliks makes the Run subkey call rundll32.exe, a legitimate Windows executable used to load DLLs, and passes in several parameters. These parameters include JavaScript code that eventually results in Poweliks being loaded into memory and executed.

Rundll32 takes in the following arguments:

```
RUNDLL.EXE <dllname>,<entrypoint> <optional arguments>
```

The <dllname> passed into rundll32.exe is mshtml.dll, which contains code to interpret JavaScript, among other things.

The <entrypoint> passed in is the name of the function inside mshtml.dll that interprets and executes JavaScript.

The <optional argument> passed in is the JavaScript that is used load and execute Poweliks.

The registry entry in Figure 13 demonstrates what it will look like at the end of this process.

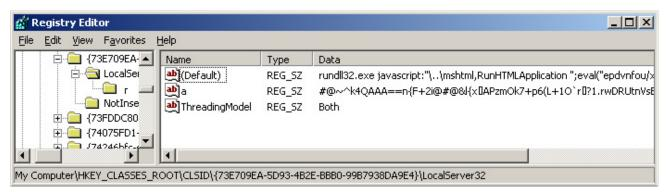


Figure 13. Loading JavaScript code through the registry

In this case, Poweliks stores itself in one of the previously mentioned CLSIDs it chose to modify instead of the Run key in order to hide and then start when the operating system loads. The "(Default)" entry contains the call to rundll32.exe and uses JavaScript to define which DLL will be used along with proper arguments to continue loading Poweliks.

## Zero-day privilege escalation

In December 2014, we noticed that Poweliks was using a Windows zero-day exploit for privilege escalation, which we reported to Microsoft. The company designated this vulnerability MS15-004 and released a patch for it in January. The vulnerability allows an attacker to execute an arbitrary file with elevated privileges on the compromised computer.

The vulnerability is in the TS WebProxy component and the specific vulnerable function is CTSWebProxy::Start RemoteDesktop. Normally, this function executes the terminal services executable (mstsc.exe) and the path to mstsc.exe is supplied by the user. Before executing the filepath provided, Windows checks that the supplied path legitimately leads to mstsc.exe. The path must end with mstsc.exe and it must start in the system folder, as seen in the following example:

#### %Windir%\System32\mstsc.exe

This can be changed when the zero-day exploit is used. By using directory traversal characters, the check can be



bypassed so it leads to a path that no longer points to mstsc.exe, as seen in the following example:

%Windir%\System32\..\..\temp\bad.exe\mstsc.exe\..

Continuing with the example, this path will pass the check, but will actually execute the following file instead:

%Temp%\bad.exe

There were actually two different vulnerabilities that had the same effect. In the 32-bit version of twsbprxy.exe, there were no checks on the path and in the 64-bit version of the file, there were checks but Windows allowed an incorrect path to be provided.

Poweliks uses the code in Figure 14 to prepare the string to load mstsc.exe.

```
esp, OCh
add
push
        ebp
                         ; pszPath
call
        ds:PathFindFileNameW
push
        eax
        esi
push
push
        offset aWindirSystem 0 ; "%%windir%%\\system32\\\\..\\\\..%s\\%s\\mstsc."...
push
        edi
mov
        esi, offset buf dotDotPathFilename ;
push
        esi
call
        ds:_snwprintf
        esp, 14h
add
                         ; nSize
push
        ebx
        offset buf_expandedPathFilename ; lpDst
push
push
                         ; lpSrc
        esi
call
        ds:ExpandEnvironmentStringsW
```

Figure 14. Exploit string to load mstsc.exe

Poweliks uses the exploit twice, once to run regedit and once to run a batch file. The following string was used to execute the batch file:

%Windir%\System32\...\..%UserProfile%\Local Settings\Temp\tmpxxx.cmd\mstsc.exe\\...

The .cmd file previously created by Poweliks executes the Watchdog process. To invoke the exploit, Poweliks initializes the Terminal Services Web Proxy through its CLSID, as seen in Figure 15.

```
call
        esi
                         ; CoInitialize
        eax, [ebp+74h+buf_ppv]
lea
push
        eax
                         ; ppv out
        eax, [ebp+74h+IMSTSWebProxy] ; %SystemRoot%\system32\TSWbPrxy.exe
lea
push
        eax
        CLSCTX_LOCAL_SERVER ; dwClsContext
push
                         ; pUnkOuter
push
        ebx
        eax, [ebp+74h+MSTSWebProxy] ; B43A0C1E-B63F-4691-B68F-CD807A45DA01
lea.
push
        eax
call
        [ebp+74h+buf_CoCreateInstance] ; CoCreateInstance
cmp
        eax, ebx
j1
        short exit
        eax, [ebp+74h+buf_ppv]
mou
MOV
        esi, [eax]
        edi, [ebp+74h+arg_0_exploit_string]
mov
        eax, [edi+3000h]
lea.
push
        eax
call
        [ebp+74h+buf_API] ; SysAllocString
push
        eax
add
        edi, 1000h
push
        edi
call
        [ebp+74h+buf_API]
push
                          ; string
        eax
        [ebp+74h+buf_ppv] ; MSTSWebProxy (Microsoft Terminal Services Web Proxy)
push
        dword ptr [esi+3Ch]
call
```

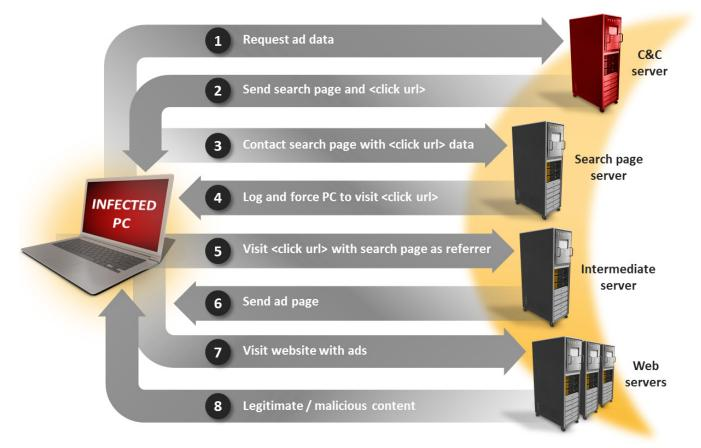
Figure 15. Terminal Services Web Proxy initialized through Poweliks' CLSID

## Advertisements

## Advertisement requests

Poweliks comes with a default list of keywords (previously discussed in the Poweliks 1.7 section) that it uses to generate requests for ads. The threat pretends that the victim legitimately searched for these keywords and then contacts an ad network so it knows where to direct the victim. Poweliks sends a request to the URL returned by the ad network and then receives payment for downloading the advertisement. These techniques are used by other click-fraud botnets such as Trojan.Zeroaccess and Trojan.Adclicker.

Figure 16 demonstrates how Poweliks requests its advertisements.



#### Figure 16. Poweliks advertisement request

The C&C server may also send legitimate advertisements as opposed to fake advertisements, as seen in Figure 17.

In legitimate cases such as these, Poweliks may send a "utm\_source" value to the final ad page to let the advertiser know who sent the user to them. "Utm\_source" is used for tracking purposes and was originally part of Urchin Traffic Monitor, a program to analyze website statistics. The "utm\_source" value is used to inform marketers from the legitimate website which group is responsible for directing whoever clicked on the ad to them so they can give the legitimate website ad revenue.

Some of the ad requests that Poweliks receives may result in malicious web pages being displayed on the affected computer. This opens the door for other malware to enter the already compromised computer. For example, one of the websites visited by Poweliks resulted in <u>Trojan.Cryptowall</u> being installed on the computer.



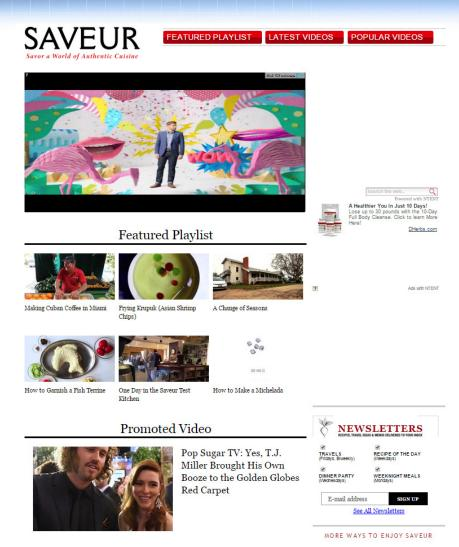


Figure 17. Legitimate advertisement shown by Poweliks (right side, middle)

At one point, we observed Poweliks issuing a request for "symptoms lupus" and the compromised computer sent the following request:

```
GET /?186a7d7e7d60687d767c797a747d6b7d796a7b70367b7775 HTTP/1.1
Accept: image/gif, image/x-xbitmap, image/jpeg, image/pjpeg, application/x-
shockwave-flash, */*
Referer: http://expendablesearch.com/search.php?q=symptoms+lupus
Accept-Language: en-us
Accept-Encoding: gzip, deflate
User-Agent: Mozilla/4.0 (compatible; MSIE 6.0; Windows NT 5.1; SV1)
Connection: Keep-Alive
Host: e609b5.81e95.b8a435.eb5aa22.30a3c3.8a.i2t845vj518.federallead.pw
```

This request led to a web page hosting an instance of the Magnitude Exploit Kit. The Magnitude Exploit Kit served a Flash file containing an exploit that delivered a Trojan.Cryptowall variant. This malware locked the victim out of the compromised computer. While the computer may have initially been infected with Poweliks, it ended up being compromised with additional malware.

## Responding to advertisements

Poweliks also has the ability to respond to advertisements by clicking on them or responding to form submissions to earn money. Since Poweliks clicks the advertisements, the Poweliks creators are more than likely subscribing to a cost-per-click advertising model to generate money rather than a view-based model. The



#### following response provides an example.

```
<?xml version="1.0" encoding="UTF-8"?>
<records>
<query>symptoms lupus</query>
<record>
<title><![CDATA[freezonegamez.org]]></title>
<description><![CDATA[free Online Games]]></description>
<url><![CDATA[http://browsgamesfree.net]]></url>
<clickurl><![CDATA[http://184.164.143.90/click.php?c=9d04531516ec2a5fa7871808ecfc
7ff1b35fa354e22cdd8f639a638fc330add78cabbc69311c09bc530a50c578a39f304bc54000a
8d9d98cd5cbbe186c4f28b1dd5c7efb592dda17ebe065b8bfc7368f]]></clickurl>
<bid>0.000344</bid>
</record>
</record>
</record>
```

is

```
ref><id>4</id>
```

This section of code signifies a bid value. In terms of ads and payment models, this is the monetary value provided when an ad is clicked. In this example, we observed around 3,000 ad requests by Poweliks at an average bid amount of US\$0.000503, for a revenue total of \$1.51. We can conservatively assume that one infected computer can generate this much revenue per day.

To actually click on the advertisements, Poweliks uses ActiveX and COM programming. It uses this programming to create windows, place HTML in the window, and then parse the HTML it placed. Poweliks also uses these programming tools to deliver the ads to the victim on the compromised computer.

Since HTML allows for various ways to load a multimedia file, Poweliks needs to parse the advertisement it requested. For advertisements with videos, Poweliks passes in both the ITHMLDocument2 and IHTMLElementCollection COM interfaces to find the actual advertisement and simulate a user clicking on the play button. To handle regular advertisements, Poweliks simply moves the mouse cursor randomly within the ad window and clicks.

Poweliks can also handle form submissions in a variety of ways. Poweliks' C&C server provides the arbitrary data that should be placed in the

eax, [ebp+buf IHTMLElementCollection] mov push offset aObject ; "object" push ; IHTMLDocument2 esi push edi ; parse html window call press\_play test eax, eax short loc\_10001C83 iz xor ebx, ebx inc ebx ; CODE XREF: press\_play mov eax, [ebp+buf\_IHTMLElementCollection] ; "embed" push offset aEmbed ; IHTMLDocument2 push esi push edi call press\_play ; parse html window test eax, eax short loc 10001C99 jz. xor ebx, ebx inc ebx ; CODE XREF: press play mov eax, [ebp+buf\_IHTMLElementCollection] ; "video" push offset aVideo push esi ; IHTMLDocument2 push edi press\_play ; parse html window call. test eax, eax short loc\_10001CAF jz

short loc 10001CB8

```
Figure 18. Poweliks parses HTML to 'press play'
```

form. Poweliks may perform arbitrary searches on various search sites and then perform click-fraud on any advertisements sent back from the search queries. To the advertiser, this would look like the advertisement was served, displayed, and clicked legitimately from a search result shown to the user.



## Potential ties between Poweliks and other malware

Poweliks and <u>Trojan.Bedep</u> Trojan.Bedep share a number of similarities. The exact same zero-day exploit, <u>Microsoft</u> <u>Windows Remote Privilege Escalation Vulnerability</u> (CVE-2015-0016), was being used by Bedep at the same time it was being used by Poweliks and they both operate on an in-memory-only basis. Bedep also acts as a downloader and has a similar coding style to Poweliks. In fact, Bedep has been observed downloading and installing Poweliks (along with other threats) on compromised computers. However, despite the coincidences and similarities, there is no conclusive evidence linking the authors of Poweliks and Bedep together.

```
push
                          ; wParam
         eax
         WM_MOUSEACTIVATE<sup>'</sup>; Msg
push
        eax
                          ; hWnd
push
         ebx ; PostMessageW
call
         eax, word ptr [esp+70h+buf_yCoordinate]
movzx
movzx
         ecx, word ptr [esp+70h+buf_xCoordinate]
shl
        eax, 10h
         eax, ecx
or
push
        eax
                          ; 1Param
push
         Ø.
                            wParam
        WM MOUSEMOUE
                           Msg
push
push
        dword ptr [esi+1Ch] ; hWnd
call
        ebx :
        eax, [esi+1Ch]
mov
push
        edi
                            1Param
push
                            wParam
        eax
.
push
        WM_SETCURSOR
                            Msg
push
                          ; hWnd
        eax
call
        ebx : PostMessag
        eax, word ptr [esp+70h+buf_yCoordinate]
movzx
movzx
         ecx, word ptr [esp+70h+buf_xCoordinate]
sh1
         eax, 10h
or
         eax, ecx
push
        eax
                          ; 1Param
push
                          ; WPan
; Msg
                            wParam
         1
        WM LBUTTONDOWN
push
        dword ptr [esi+1Ch] ; hWnd
push
call
         ebx ; Po
         eax, [esi+1Ch]
moυ
        2020001h
push
                           1Param
.
Dush
                            wParam
        eax
                            Msg
        WM_SETCURSOR
push
bush
                          ; hWnd
        eax
call
        ebx : PostMessage
        eax, word ptr [esp+70h+buf_yCoordinate]
movzx
        ecx, word ptr [esp+70h+buf_xCoordinate]
movzx
sh1
         eax, 10h
or
         eax, ecx
push
                          ; 1Param
        eax
push
                            wParam
        0
                          ş
        WM LBUTTONUP
push
                           Msg
        dword ptr [esi+1Ch] ; hWnd
push
```

Figure 19. Poweliks clicks on a regular advertisement

```
eax, [ebp+buf_IHTMLInputTextElement]
mov
        esi, [eax]
mnu
push
        offset buf_malData_0x1000 ; psz
call
        ds:SysAllocString
push
        eax
                         ; v
push
        [ebp+buf_IHTMLInputTextElement] ; This
        [esi+IHTMLInputTextElementVtbl.put_value]
call
        eax, eax
test
js.
        short loc 100040BE
mov
        [ebp+return_value], 1
                         ; CODE XREF: searchFor_malDat
        eax, [ebp+buf_IHTMLInputTextElement]
MOV
        ecx, [eax]
mov
push
        eax
                         ; This
        [ecx+IHTMLInputTextElementVtbl.Release]
call
                         ; CODE XREF: searchFor_malDat
                           searchFor malData submitFor
        eax, [ebp+buf_IHTMLElement2]
mov
mov
        ecx, [eax]
push
        eax
                         : This
call
        [ecx+IHTMLElement2Vtbl.Release]
                         ; CODE XREF: searchFor_malDat
                         ; searchFor_malData_submitFor
inc
        [ebp+counter]
        [ebp+return_value], 0
стр
iz
        loc_10003F7F
        eax, [ebp+buf_IHTMLFormElement]
mov
mov
        ecx, [eax]
push
                         : This
        eax
        [ecx+IHTMLFormElementVtbl.submit]
call
```

Figure 20. Automatic form submission



## **CONCLUSION**

66 Poweliks uses a number of tricks to hide itself in the registry, using a naming technique that makes it hard for users to find and remove its registry entries.



## Conclusion

In a world of file-based malware, Poweliks stands out from the crowd because of its nature as a fileless threat. It is innovative in its ability to persist by deeply embedding itself inside the Windows registry.

Poweliks uses a number of tricks to hide itself in the registry, using a naming technique that makes it hard for users to find and remove its registry entries. It also uses CLSID hijacking as runtime load points in the registry to launch itself on reboot. Poweliks even exploits a zero-day privilege escalation vulnerability to help it to take control of compromised computers. It's interesting to see, that despite these advanced techniques and innovations, the creators of Poweliks are just interested in running a click-fraud botnet operation to earn money from ad revenue.

While the ads are not shown to victims, the downloading and processing of ads consume processing and network bandwidth and could potentially expose victims to secondary infections from malvertisement. This can lead to numerous threats ending up on a victim's computer, or even with the victim being completely locked out of their computer because the secondary threats could include ransomware.

Poweliks is a glimpse of what future threats could do. The innovations seen in Poweliks demonstrate that malware authors are more determined than ever to earn money off of their creations.

## Resources

#### **Trojan.Poweliks**

http://www.symantec.com/security\_response/writeup.jsp?docid=2014-080408-5614-99

#### Trojan.Poweliks Removal Tool

http://www.symantec.com/security\_response/writeup.jsp?docid=2014-111020-0511-99

#### **Trojan.Bedep**

http://www.symantec.com/security\_response/writeup.jsp?docid=2015-020903-0718-99

#### Trojan.Cryptowall http://www.symantec.com/security.response/writeup.isp?docid=2014-0619

http://www.symantec.com/security\_response/writeup.jsp?docid=2014-061923-2824-99

#### Trojan.Zeroaccess

http://www.symantec.com/security\_response/writeup.jsp?docid=2011-071314-0410-99

#### Trojan.Adclicker

http://www.symantec.com/security\_response/writeup.jsp?docid=2002-091214-5754-99

#### Microsoft Security Bulletin MS15-004

https://technet.microsoft.com/library/security/ms15-004

#### CVE-2015-0016

http://www.cve.mitre.org/cgi-bin/cvename.cgi?name=CVE-2015-0016

#### Trojan.Poweliks: A threat inside the system registry

http://www.symantec.com/connect/blogs/trojanpoweliks-threat-inside-system-registry

#### Win32/Poweliks

http://www.kernelmode.info/forum/viewtopic.php?f=16&t=3377



### From Alureon/Wowliks to Poweliks botnet (distribution in Affiliate mode)

http://malware.dontneedcoffee.com/2014/07/from-alureonwowliks-to-poweliks-botnet.html

#### How Ad Networks are Being Used for Scamvertising

https://zvelo.com/how-ad-networks-are-used-for-scams-scamvertising/

#### Analysis of a Triple Click Fraud Threat

http://stopmalvertising.com/rootkits/analysis-of-a-triple-click-fraud-threat.html

#### 2014-11-15 (Malware Traffic Analysis)

http://malware-traffic-analysis.net/2014/11/15/index.html

#### Poweliks – Command Line Confusion

http://thisissecurity.net/2014/08/20/poweliks-command-line-confusion/



## APPENDIX





## Appendix

## **Vulnerabilities discovered**

## Microsoft Windows CVE-2015-0016 Remote Privilege Escalation Vulnerability

Patched: January 13, 2015 http://www.securityfocus.com/bid/71965

## Wowliks sample metadata

Installer MD5: cc108b012ed2e9ed687d1406ffef92b0 Timedatestamp: Nov 18, 2013

Dropped file (32-bit) File: wow.dll MD5: d4e5ea2839886f8cb345f486b36f9f93 Timedatestamp: Nov 18, 2013

Dropped file (64-bit) File: wow.dll MD5: 986d36b9129ebf624a6ed814344d56d9 Timedatestamp: Nov 14, 2013

## Poweliks 1.0 sample metadata

## Installer

MD5: 0181850239cd26b8fb8b72afb0e95eac Timedatestamp: sat mar 29 16:40:14 2014 Linker: 10.0 OS version: 5.01 Builddate: 060414 (April 06, 2014) Aid: 8 C&Cs: 178.89.159.34 / 178.89.159.35

## Watchdog

**Timedatestamp:** sat mar 29, 14:23:15 2014 **Linker:** 10.00 **OS version:** 5.01

## Poweliks 1.7 sample metadata

## Installer

MD5: 3bd597f2ceac4d95ce46780b967130f0 Timedatestamp: Sep 26 2014 03:13:18 Linker: 9.0 OS version: 5.0 Builddate: 180914 (Sept 18, 2014) Aid: 449 C&Cs: 1e90ff.com / 4169e1.com / 31.184.192.180 / 195.2.241.81 MD5: 1c3b3e3640545fe6fc7c056d3369d010 Timedatestamp: fri aug 1 00:46:47 2014



Linker: 9.00 OS version: 5.0 Builddate: 151014 (Oct 15, 2014) Aid: 449 C&Cs: 1e90ff.com, 4169e1.com, 31.184.192.80, 31.184.192.177

## Watchdog

MD5: 0ff07e6f4603f766ffc64abad2830323 (32-bit) MD5: 51665877102302402673202cd62c8b54 (64-bit) Timedatestamp: sept 17 14:51:16 2014 Linker: 10.00 OS version: 5.01

## Ad-clicking component

**MD5:** e85cb14c6a2193e83af02ccec6c2fabc **Timedatestamp:** dec 20 12:30:25 2014 **Linker:** 10.00 **OS version:** 5.01

## C&C domain name system (DNS) information

## 1e90ff.com

Registrant organization: Wuxi Yilian LLC is associated with ~16,820 other domains Registrar: BIZCN.COM, INC. Dates: Created on 2014-09-09 - Expires on 2015-09-09 - Updated on 2014-09-09 Name server: NS3.CNMSN.COM (has 2,738 domains) Name server: NS3.HE.NET (has 53,872 domains) Name server: NS4.CNMSN.COM (has 2,738 domains) Name server: NS4.HE.NET (has 53,872 domains) **IP address:** 31.184.192.80 is hosted on a dedicated server **IP location:** Russian Federation - Saint Petersburg City Domain status: Registered And Active Website Registrant name: Wuxi Yilian LLC Registrant organization: Wuxi Yilian LLC **Registrant street:** No.1001 Anling Road **Registrant city:** Xiamen Registrant state/province: Fujian **Registrant postal code: 361008** Registrant country: cn **Registrant phone: +86.5922577888 Registrant fax:** +86.5922179606 Admin name: Wuxi Yilian LLC Admin organization: Wuxi Yilian LLC Admin street: No.1001 Anling Road Admin city: Xiamen Admin state/province: Fujian Admin postal code: 361008 Admin country: cn Admin phone: +86.5922577888 Admin fax: +86.5922179606 Tech name: Wuxi Yilian LLC Tech organization: Wuxi Yilian LLC Tech street: No.1001 Anling Road Tech city: Xiamen



Tech state/province: Fujian Tech postal code: 361008 Tech country: cn Tech phone: +86.5922577888 Tech fax: +86.5922179606

### 4169e1.com

Registrar: BIZCN.COM, INC. Dates: Created on 2014-09-09 - Expires on 2015-09-09 - Updated on 2014-09-09 Name server: ns3.cnmsn.com Name server: ns4.cnmsn.com Name server: ns3.he.net Name server: ns4.he.net IP address: 195.2.241.88 is hosted on a dedicated server IP location: Russian Federation - Saint Petersburg City - Saint Petersburg - Petersburg Internet Network Ltd. Domain status: Registered And Active Website Whois record: (last updated on 2015-04-07) Domain name: 4169e1.com Registry domain ID: 1874891707\_DOMAIN\_COM-VRSN Registrar WHOIS server: whois.bizcn.com Registrar URL: http://www.bizcn.com Updated date: 2014-09-09T11:23:27Z Creation date: 2014-09-09T11:23:27Z Registrar registration expiration date: 2015-09-09T11:23:27Z Registrar: Bizcn.com,Inc. Registrar: IANA ID: 471 Registrar abuse contact phone: +86.5922577888 **Reseller:** Cnobin Technology HK Limited Registrant name: Wuxi Yilian LLC Registrant organization: Wuxi Yilian LLC Registrant street: No.1001 Anling Road Registrant city: Xiamen Registrant state/province: Fujian **Registrant postal code: 361008** Registrant country: cn **Registrant phone:** +86.5922577888 Registrant fax: +86.5922179606 Admin name: Wuxi Yilian LLC Admin organization: Wuxi Yilian LLC Admin street: No.1001 Anling Road Admin city: Xiamen Admin state/province: Fujian Admin postal code: 361008 Admin country: cn Admin phone: +86.5922577888 Admin fax: +86.5922179606 Tech name: Wuxi Yilian LLC Tech organization: Wuxi Yilian LLC Tech street: No.1001 Anling Road Tech city: Xiamen Tech state/province: Fujian Tech postal code: 361008 Tech country: cn Tech phone: +86.5922577888 Tech fax: +86.5922179606



### 31.184.192.80

IP location: Russian Federation Saint Petersburg Description: Petersburg Internet Network Itd. Country: RU Organization name: Petersburg Internet Network Itd. Address: Petersburg Internet Network Itd. Address: Nikolay Metluk Address: Sedova str, 80 Address: 192171 Address: Saint-Petersburg Address: RUSSIAN FEDERATION Phone: +78126772525 Phone: +78126772555 Fax: +78123093916

## 31.184.192.177

IP location: Russian Federation Saint Petersburg Description: Petersburg Internet Network Itd. Country: RU Organization: ORG-PINI1-RIPE Organization name: Petersburg Internet Network Itd. Organization type: LIR Address: Petersburg Internet Network Itd. Address: Nikolay Metluk Address: Sedova str, 80 Address: 192171 Address: Saint-Petersburg Address: RUSSIAN FEDERATION Phone: +78126772525 Phone: +78126772555 Fax: +78123093916

## 178.89.159.34/178.89.159.35

IP location: Kazakhstan Taraz Description: Nikolaentsev V A Country: KZ Person: Nikolaentsev V A Address: SP Nikolaentsev Address: Baikonyrskaya st., 3, Almaty, 050020 Address: KZ Phone: +7 777177577

### 195.2.241.81

IP location: Russian Federation Saint Petersburg Country: RU Organization name: Petersburg Internet Network Itd. Address: Petersburg Internet Network Itd. Address: Nikolay Metluk Address: Sedova str, 80 Address: 192171 Address: Saint-Petersburg Address: RUSSIAN FEDERATION Phone: +78126772525 Phone: +78126772555



Fax: +78123093916 Person: Burov Andrey Vladimirovich Address: korp. 1a 40 Slavy ave. Phone: +7 812 4483863 Fax: +7 812 2683113 Person: Ladoha Anton Vladimirovich Address: korp. 1a 40 Slavy ave. Address: St. Petersburg, Russia Phone: +7 812 4483863 Fax: +7 812 2683113 Person: Metluk Nikolay Valeryevich Address: korp. 1a 40 Slavy ave. Address: St.-Petersburg, Russia Phone: +7 812 4483863 Fax: +7 812 3093916 Person: Strukov Evgeny Olegovich Address: korp. 1a 40 Slavy ave. Address: St.-Petersburg, Russia Phone: +7 812 4483863

### 195.2.241.84

**IP Location:** Russian Federation Saint Petersburg inetnum: 195.2.240.0 - 195.2.241.255 Netname: PIN-NET Description: Petersburg Internet Network Itd. Country: RU Address: Petersburg Internet Network Itd. Address: Nikolay Metluk Address: Sedova str. 80 Address: 192171 Address: Saint-Petersburg Address: RUSSIAN FEDERATION Phone: +78126772525 Phone: +78126772555 Fax: +78123093916 Person: Burov Andrey Vladimirovich Address: korp. 1a 40 Slavy ave. Phone: +7 812 4483863 Fax: +7 812 2683113 Person: Ladoha Anton Vladimirovich Address: korp. 1a 40 Slavy ave. Address: St. Petersburg, Russia Phone: +7 812 4483863 Fax: +7 812 2683113 Person: Metluk Nikolay Valeryevich Address: korp. 1a 40 Slavy ave. Address: St.-Petersburg, Russia Phone: +7 812 4483863 Fax: +7 812 3093916 Person: Strukov Evgeny Olegovich Address: korp. 1a 40 Slavy ave. Address: St.-Petersburg, Russia Phone: +7 812 4483863

## Poweliks 1.0 Powershell script

function gd{Param ([Parameter(Position=0,Mandatory=\$True)] [Type[]] \$Paramet ers, [Parameter(Position=1)] [Type] \$ReturnType=[Void]); \$TypeBuilder=[AppDomai n]::CurrentDomain.DefineDynamicAssembly((New-Object System.Reflection.Assembly Name("ReflectedDelegate")),[System.Reflection.Emit.AssemblyBuilderAccess]::Run). DefineDynamicModule("InMemoryModule", \$false).DefineType("MyDelegateType","C lass, Public, Sealed, AnsiClass, AutoClass", [System.MulticastDelegate]); \$TypeBu ilder.DefineConstructor("RTSpecialName,HideBySig,Public",[System.Reflection. CallingConventions]::Standard, \$Parameters).SetImplementationFlags("Runti me,Managed");\$TypeBuilder.DefineMethod("Invoke","Public,HideBySig,NewSlot, Virtual", \$ReturnType, \$Parameters).SetImplementationFlags("Runtime, Manage d");return \$TypeBuilder.CreateType();}function ga{Param ([Parameter(Posit ion=0,Mandatory=\$True)] [String] \$Module,[Parameter(Position=1,Mandatory= \$True)] [String] \$Procedure);\$SystemAssembly=[AppDomain]::CurrentDomain. GetAssemblies()|Where-Object { \$ .GlobalAssemblyCache -And \$ .Location. Split("\\")[-1].Equals("System.dll")};\$UnsafeNativeMethods=\$SystemAssembly. GetType("Microsoft.Win32.UnsafeNativeMethods");return \$UnsafeNativeMethods. GetMethod("GetProcAddress").Invoke(\$null,@([System.Runtime.InteropServices. HandleRef](New-Object System.Runtime.InteropServices.HandleRef((New-Object IntPtr), \$UnsafeNativeMethods.GetMethod("GetModuleHandle").Invoke(\$null,@ (\$Module))), \$Procedure)); }[Byte[]] \$p=[Convert]::FromBase64String("{ps shellcode}");[Uint32[]] \$op=0;([System.Runtime.InteropServices.Marshal]:: GetDelegateForFunctionPointer((ga kernel32.dll VirtualProtect),(gd @([By te[]],[UInt32],[UInt32],[UInt32[]]) ([IntPtr])))).Invoke(\$p,{ps shellcode length},0x40,\$op);([System.Runtime.InteropServices.Marshal]:GetDelegateForFunc tionPointer((ga user32.dll CallWindowProcA),(gd @([Byte[]],[Byte[]],[UInt32],[UIn t32],[UInt32]) ([IntPtr])))).Invoke(\$p,\$p,0,0,0);

## Poweliks JavaScript from summer, 2014

function log(l){try{x=new ActiveXObject("Msxml2.ServerXMLHTTP.6.0");x. open("GET","http://faebd7.com/log?log="+1,false);x.send();return 1;}catch(e) {return 0;}}e=123;a=new ActiveXObject("WScript.Shell");while(e!=42){try{w=a. ExpandEnvironmentStrings("%%windir%%");p=w+"\\%s\\windowspowershell\\v1.0\\ powershell.exe";f=new ActiveXObject("Scripting.FileSystemObject");function cdn(){try{return a.RegRead("HKLM\\software\\microsoft\\net framework  $setup\ndp\v2.0.50727\sp'');$  catch(e){return 0;}}function d(u){x=new ActiveXObject("Msxml2.ServerXMLHTTP.6.0");x.open("GET",u,false);x. send();ufn=a.ExpandEnvironmentStrings(``%%temp%%\\")+u.substring(u. lastIndexOf("/")+1);ufnt=ufn+".tmp";uft=f.CreateTextFile(ufnt,true,-1);if(uft) {uft.Write(x.responseBody);uft.Close();uf=f.CreateTextFile(ufn,true);uft=f. GetFile(ufnt);ufs=uft.OpenAsTextStream();ufs.Read(2);uf.Write(ufs.Read(uft. Size-2));ufs.Close();uf.Close();f.DeleteFile(ufnt);a.Run(``\'"+ufn+"\" /quiet / norestart",0,1);f.DeleteFile(ufn);}}while(!f.FileExists(p)){if(cdn()==0){d("%s");} d("%s");}(a.Environment("Process"))("a")="iex ([Text.Encoding]::ASCII.GetStri ng([Convert]::FromBase64String(`%S')))";e=a.Run(p+" iex \$env:a",0,1);}catch(e) {log("scriptexcept "+e.message);close();};close();

## Poweliks 1.7 Powershell script

try{function gd{Param ([Parameter(Position=0,Mandatory=\$True)] [Type[]] \$Parameters,[Parameter(Position=1)] [Type] \$ReturnType=[Void]);\$TypeBuil der=[AppDomain]::CurrentDomain.DefineDynamicAssembly((New-Object System. Reflection.AssemblyName("ReflectedDelegate")),[System.Reflection.Emit. AssemblyBuilderAccess]::Run).DefineDynamicModule("InMemoryModule",\$false).De fineType("t","Class,Public,Sealed,AnsiClass,AutoClass",[System.MulticastDele gate]);\$TypeBuilder.DefineConstructor("RTSpecialName,HideBySig,Public",[Syst em.Reflection.CallingConventions]::Standard,\$Parameters).SetImplementationF lags("Runtime,Managed");\$TypeBuilder.DefineMethod("Invoke","Public,HideBySi

g,NewSlot,Virtual",\$ReturnType,\$Parameters).SetImplementationFlags("Runtim e,Managed");return \$TypeBuilder.CreateType();}function ga{Param ([Paramete r(Position=0,Mandatory=\$True)] [String] \$Module,[Parameter(Position=1,Manda tory=\$True)] [String] \$Procedure);\$SystemAssembly=[AppDomain]::CurrentDoma in.GetAssemblies()|Where-Object{\$ .GlobalAssemblyCache -And \$ .Location. Split("\")[-1].Equals("System.dll")};\$UnsafeNativeMethods=\$SystemAssembly. GetType("Microsoft.Win32.UnsafeNativeMethods");return \$UnsafeNativeMethods. GetMethod("GetProcAddress").Invoke(\$null,@([System.Runtime.InteropServices. HandleRef](New-Object System.Runtime.InteropServices.HandleRef((New-Object IntPtr),\$UnsafeNativeMethods.GetMethod("GetModuleHandle").Invoke(\$null,@ (\$Module)))), \$Procedure)); [Byte[]] \$p=[Convert]::FromBase64String(``{loader}") ;[Uint32[]] \$op=0;([System.Runtime.InteropServices.Marshal]::GetDelegateFor FunctionPointer((ga kernel32.dll VirtualProtect),(gd @([Byte[]],[UInt32],[UI nt32],[UInt32[]]) ([IntPtr])))).Invoke(\$p,\$p.Length,0x40,\$op);([System.Runtime. InteropServices.Marshal]::GetDelegateForFunctionPointer((ga user32.dll CallWindowProcA),(gd @([Byte[]],[Byte[]],[UInt32],[UInt32],[UInt32]) ([IntPtr])))). Invoke(\$p,\$p,0,0,0);}catch{}sleep(1);exit;Poweliks v1.7 JavaScripte=123;a=new ActiveXObject("WScript.Shell");while(e!=42){try{function cdn(){try{return a.RegRead("HKLM\\software\\microsoft\\net framework setup\\ndp\\v2.0.50727\\ sp");}catch(e){return 0;}function d(u){x=new ActiveXObject("Msxml2. ServerXMLHTTP.6.0");x.open("GET",u,false);x.send();ufn=a.ExpandEnvironment Strings("%temp%\\")+u.substring(u.lastIndexOf("/")+1);ufnt=ufn+".tmp";uft=f. CreateTextFile(ufnt,true,-1);if(uft){uft.Write(x.responseBody);uft.Close();uf=f. CreateTextFile(ufn,true);uft=f.GetFile(ufnt);ufs=uft.OpenAsTextStream();ufs. Read(2);uf.Write(ufs.Read(uft.Size-2));ufs.Close();uf.Close();f. DeleteFile(ufnt);a.Run("\""+ufn+"\" /quiet /norestart",0,1);f.DeleteFile(ufn);}} w=a.ExpandEnvironmentStrings("%windir%");f=new ActiveXObject("Scripting. FileSystemObject");i64=f.FolderExists(w+"\\syswow64");p=w+"\\"+(i64?"syswow64"); "system32")+"\\windowspowershell\\v1.0\\powershell.exe";while(!f.FileExists(p)) {wv=f.GetFileVersion(w+"\\notepad.exe").split(".");ud="";up="";switch(wv[0]){case "5":if(i64){ud="http://download.microsoft.com/download/9/8/6/98610406-c2b7-45a4bdc3-9db1b1c5f7e2/NetFx20SP1 x64.exe";up="http://download.microsoft.com/ download/B/D/9/BD9BB1FF-6609-4B10-9334-6D0C58066AA7/WindowsServer2003-KB968930x64-ENG.exe";}else{ud="http://download.microsoft.com/download/0/8/c/08c19fa4-4c4f-4ffb-9d6c150906578c9e/NetFx20SP1 x86.exe";up="http://download.microsoft. com/download/E/C/E/ECE99583-2003-455D-B681-68DB610B44A4/WindowsXP-KB968930x86-ENG.exe";}break;case "6":switch(wv[1]){case "0":if(i64){up="http://download. microsoft.com/download/3/C/8/3C8CF51E-1D9D-4DAA-AAEA-5C48D1CD055C/Windows6.0-KB968930-x64.msu";}else{up="http://download.microsoft.com/download/A/7/5/ A75BC017-63CE-47D6-8FA4-AFB5C21BAC54/Windows6.0-KB968930-x86.msu";}break;} break;}if(cdn()==0){d(ud);}d(up);}(a.Environment("Process"))("a")="iex ([Text. Encoding]::ASCII.GetString([Convert]::FromBase64String(`{loader}')))";e=a.Run(p+" iex \$env:a",0,1);}catch(e){}}close();



Authors Liam O'Murchu Sr Mgr, Development

Fred P. Gutierrez Sr Threat Analysis Engineer

## **About Symantec**

Symantec Corporation (NASDAQ: SYMC) is an information protection expert that helps people, businesses and governments seeking the freedom to unlock the opportunities technology brings -- anytime, anywhere. Founded in April 1982, Symantec, a Fortune 500 company, operating one of the largest global data-intelligence networks, has provided leading security, backup and availability solutions for where vital information is stored, accessed and shared. The company's more than 19,000 employees reside in more than 50 countries. Ninety-nine percent of Fortune 500 companies are Symantec customers. In fiscal 2015, it recorded revenues of \$6.5 billion.

> To learn more go to <u>www.symantec.com</u> or connect with Symantec at: <u>go.symantec.com/social/</u>.



Visit our Blog http://www.symantec.com/connect/symantec-blogs/sr

For specific country offices and contact numbers, please visit our website.

Symantec World Headquarters 350 Ellis St. Mountain View, CA 94043 USA +1 (650) 527-8000 1 (800) 721-3934 www.symantec.com Copyright © 2015 Symantec Corporation. All rights reserved. Symantec, the Symantec Logo, and the Checkmark Logo are trademarks or registered trademarks of Symantec Corporation or its affiliates in the U.S. and other countries. Other names may be trademarks of their respective owners.

Any technical information that is made available by Symantec Corporation is the copyrighted work of Symantec Corporation and is owned by Symantec Corporation.

NO WARRANTY. The technical information is being delivered to you as is and Symantec Corporation makes no warranty as to its accuracy or use. Any use of the technical documentation or the information contained herein is at the risk of the user. Documentation may include technical or other inaccuracies or typographical errors. Symantec reserves the right to make changes without prior notice.